

# DESK MOUNTED MAGNIFYING LED LAMP MODEL NO: SAM127A

PART NO: 54605367

# **ASSEMBLY & OPERATING INSTRUCTIONS**





ORIGINAL INSTRUCTIONS

GC11/23

# INTRODUCTION

Thank you for purchasing your CLARKE magnifying lamp, which is ideal for fine detail assembly and repair work, stamp collectors, model makers, jewellers, etc.



Please note that this product is designed for indoor use only.

Before using this product, read this manual thoroughly, and follow the instructions carefully. Although the product is robust it should nevertheless be used with care and consideration, you can then look forward to it giving long and reliable service.

# **GUARANTEE**

This product is guaranteed against faulty manufacture for a period of 12 months from the date of purchase. Please keep your receipt which will be required as proof of purchase.

This guarantee is invalid if the product is found to have been abused or tampered with in any way, or not used for the purpose for which it was intended.

Faulty goods should be returned to their place of purchase, no product can be returned to us without prior permission.

This guarantee does not effect your statutory rights.

# **ENVIRONMENTAL RECYCLING POLICY**



Through purchase of this product, the customer is taking on the obligation to deal with the WEEE in accordance with the WEEE regulations in relation to the treatment, recycling & recovery and environmentally sound disposal of the WEEE.

In effect, this means that this product must not be disposed of with general household waste. It must be disposed of according to the laws governing Waste Electrical and Electronic Equipment (WEEE) at a recognised disposal facility.

# ASSEMBLY AND OPERATION

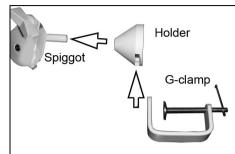
#### **ASSEMBLY**

Your lamp is supplied in three parts;-

- The lamp assembly with adjustable arms
- The G-clamp
- The holder

Slide the G-clamp into the slot in the side of the holder, then slide the lamp assembly spiggot into the holder.

Plug the power adaptor into a mains power supply and connect the adaptor to the lamp unit.



#### **SETTING UP**


The G-clamp can be mounted on surfaces with varying angles and such variations can be accommodated by the angulation of the lamp assembly.

The lamp may be rotated freely in the holder and the arms set at any angle by slackening the pinch bolts, adjusting the angle and re-tightening.

DO NOT over tighten the pinch bolts. When they are correctly tightened, the lamp should be capable of maintaining stability in any position.

## **CARE & MAINTENANCE**

The lamp requires no maintenance other than cleaning the lens. Liquid glass cleaner may be used to clean the lens, used sparingly and with a soft dry cloth. DO NOT allow the LEDs or electrical connections to get wet.



IMPORTANT: Always switch the lamp OFF and unplug from the power supply before cleaning the lens.

- 1. When not in use, switch off & unplug from the power supply.
- This product should be stored in a secure, dry place, out of the reach of children. DO NOT leave it exposed to the elements and avoid direct sunlight, direct heat, rain/moisture etc.

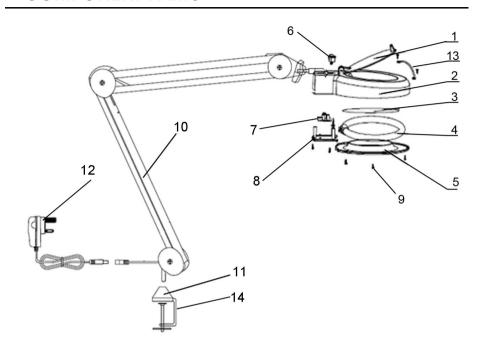
- 3. Keep the external surfaces clean. Avoid impact damage & DO NOT allow this product to come into contact with abrasive or corrosive materials.
- 4. DO NOT use solvents, thinners or alcohol for cleaning, as these chemicals will damage the finish. With the lamp unplugged from the power supply, use a dry cloth to wipe over the lamp components.
- Only use extension leads that are of an appropriate power rating and suitable for the work environment. Inspect the extension lead regularly and replace if damaged.
- Only use parts and accessories recommended in this manual. NEVER use unauthorised accessories or attachments which may result in personal injury or damage to the product.

DO NOT attempt to repair or modify this product or attempt any electrical repair yourself. Consult a qualified electrician.

# **SPECIFICATIONS**

Upper/lower arm length	500/500 mm	
Weight	2.6 kg	
Operating Temperature	0-40°C	
Duty Cycle	S1 (continuous)	
Rated Input power	12.5 W	
Power Supply	230V @50Hz/12V adaptor	
Insulation Class	Lamp class III / charger class II	
IP Rating	IP20	
Efficiency Class	G	
Efficiency	71 Lm/W	
Luminence	6500 lux @15 cm	
Lumenous flux	500 Lm	
Colour temperature	6300K	
Weighted energy consumption	13 kWh/1000h	
Life expectancy of LED	30,000 hours	

# **COMPONENT PARTS**



Item No	Description	Qty
1	Lens Cover	1
2	Plastic Head cover	1
3	Lens	1
4	T9/22W Lamp tube	1
5	Diffuser	1
6	On/Off Switch	1
7	Ballast	1
8	Plastic Back Cover	1
9	Screws	8
10	Swing Arm Assembly	1
11	Lamp Holder	1
12	Power adaptor/power cable	1
13	Metal Handle	
14	G- clamp	1

# **DECLARATION OF CONFORMITY - UK**





Hemnall Street, Epping, Essex, CM16 4LG

#### **DECLARATION OF CONFORMITY**

This is an important document and should be retained.

We hereby declare that this product(s) complies with the following legislation:

The Electromagnetic Compatibility Regulations 2016

The Electrical Equipment (Safety) Regulations 2016

The Restriction of the Use of Certain Hazardous Substances in Electrical and Electronic Equipment Regulations 2012

The following standards have been applied to the product(s):

EN IEC 55015:2019/A11:2020, EN IEC 61000-3-2:2019, EN 61000-3-3:2013/A1:2019, EN 61000-3-2:2014, EN 61000-3-3:2013, EN 61547:2009, EN 55015:2013/A1:2015, EN 61347-1:2015, EN 62493:2015, EN 61347-2-13:2014/A1:2017, IEC 62321-3-1:2013, IEC 62321-4:2013, IEC 62321-4:

The technical documentation required to demonstrate that the product(s) meet(s) the requirement(s) of the aforementioned legislation has been compiled and is available for inspection by the relevant enforcement authorities.

The UKCA mark was first applied in: 2023

Product Description: LED Desk Light

Model Number(s): SAM127A

Serial/Batch Number: Refer to product/packaging label

Date of Issue: 08/09/2023

Signed:

DHVII

J.A Clarke

Director

SAM127A UKCA Clarke DOC 090823 Page 1 of 1

# **DECLARATION OF CONFORMITY - CE**





Fitzwilliam Hall, Fitzwilliam Place, Dublin 2

#### **DECLARATION OF CONFORMITY**

This is an important document and should be retained.

We hereby declare that this product(s) complies with the following legislation:

2014/30/EU

Electromagnetic Compatibility Directive

2014/35/EU

Low Voltage Directive

2011/65/EU

Restriction of Hazardous Substances (RoHS) Directive

The following standards have been applied to the product(s):

EN IEC 55015:2019/A11:2020, EN IEC 61000-3-2:2019, EN 61000-3-3:2013/A1:2019, EN 61000-3-2:2014, EN 61000-3-3:2013, EN 61547:2009, EN 55015:2013/A1:2015, EN 61347-1:2015, EN 62493:2015, EN 61347-2-13:2014/A1:2017, IEC 62321-3-1:2013, IEC 62321-4:2013, IEC 62321-4:2013, IEC 62321-6:2015,

IEC 62321-4:2013/AMD1:2017, IEC 62321-7-1:2015, IEC 62321-7-2:2017, IEC 62321-8:2017, EN 14372:2004

The technical documentation required to demonstrate that the product(s) meet(s) the requirement(s) of the aforementioned legislation has been compiled and is available for inspection by the relevant enforcement authorities.

The CE mark was first applied in: 2023

**Product Description:** 

LED Desk Light

Model Number(s):

SAM127A

Serial/Batch Number:

Refer to product/packaging label

Date of Issue:

08/09/2023

Signed:

J.A Clarke

Director

SAM127A CE Clarke DOC 090823

Page 1 of 1

# A SELECTION FROM THE VAST RANGE OF



W TENT

# BORRE

# **QUALITY PRODUCTS**

#### **AIR COMPRESSORS**

From DIY to industrial, Plus air tools, spray guns and accessories.

#### **GENERATORS**

Prime duty or emergency standby for business, home and leisure.

#### POWER WASHERS

Hot and cold, electric and engine driven - we have what you need

#### **WELDERS**

Mig, Arc, Tig and Spot. From DIY to auto/industrial.

# METALWORKING

Drills, grinders and saws for DIY

# and professional use. WOODWORKING

Saws, sanders, lathes, mortisers and dust extraction.

#### **HYDRAULICS**

Cranes, body repair kits, transmission jacks for all types of workshop use.

## WATER PUMPS

Submersible, electric and engine driven for DIY, agriculture and industry.

#### **POWERTOOLS**

Angle grinders, cordless drill sets, saws and sanders.

## STARTERS/CHARGERS

All sizes for car and commercial use.





# PARTS & SERVICE: 0208 988 7400

Parts Enquiries
Parts@clarkeinternational.com

Servicing & Technical Enquiries
Service@clarkeinternational.com

SALES: UK 01992 565333 or Export 00 44 (0)1992 565335

CIAPE INTERNATIONAL Hemnall Street, Epping, Essex CM16 4LG